

## 550 N 159th Street East

550 N 159th Street East Wichita, Kansas 67230

## **Property Highlights**

- · Three Story Office Building With Atrium and Elevator
- Masonry Exterior
- Excellent Mix of Larger Tenant and Single Office Spaces
- · Only Class A Office Building in the Market Area
- 94.46% Occupancy
- 6 Newer HVAC Units
- Monument Sign Installed September 2017
- · 2017 Taxes: \$49,321.84
- · Rent Roll Available Upon Completed NDA

## **Property Description**

This property sits on the the dividing line of East Wichita and Andover and is situated on the 9th Hole Tee Box of the Terradyne Golf Course. The sale price is for the building only. An additional 2 acre lot is available for purchase.



For more information

Steven J. Martens, CCIM, SIOR

O: 316 847 4901 smartens@naimartens.com






















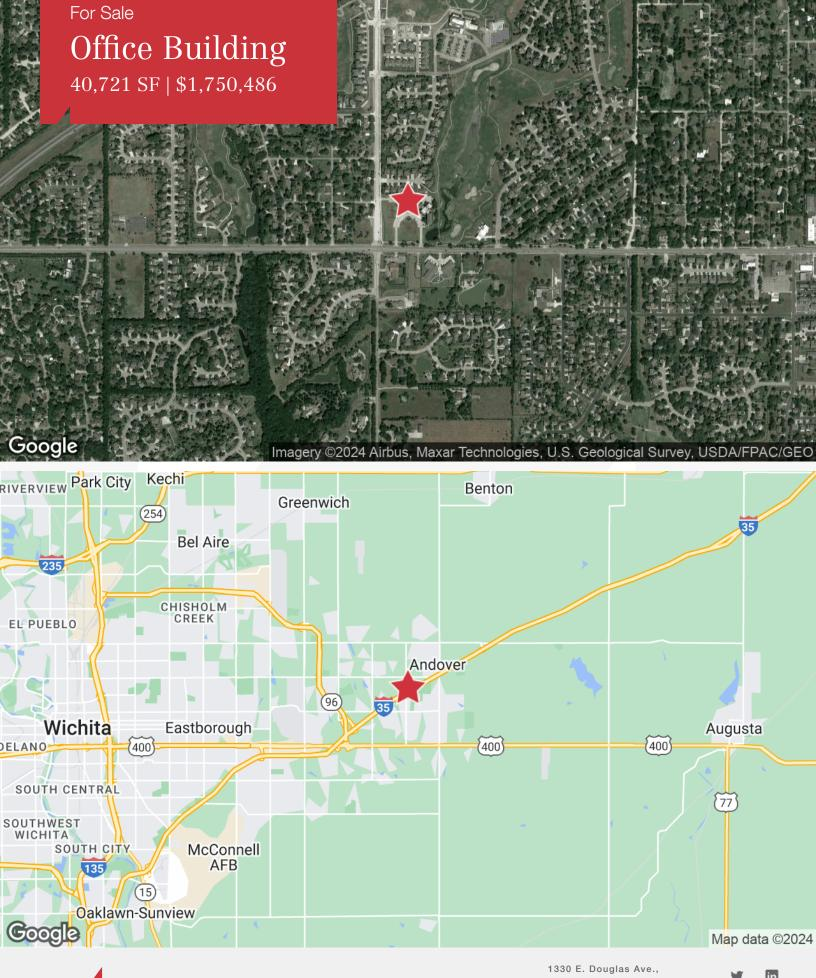












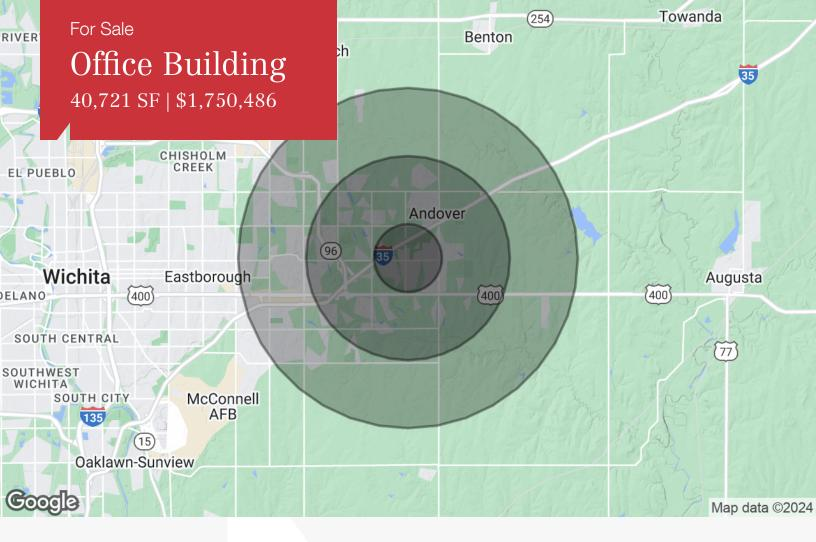


1330 E. Douglas Ave. Wichita, KS 67214 316 262 0000 tel naimartens.com









| Population          | 1 Mile    | 3 Miles   | 5 Miles   |  |
|---------------------|-----------|-----------|-----------|--|
| TOTAL POPULATION    | 4,936     | 24,286    | 44,112    |  |
| MEDIAN AGE          | 35.1      | 37.4      | 36.9      |  |
| MEDIAN AGE (MALE)   | 34.0      | 36.6      | 36.2      |  |
| MEDIAN AGE (FEMALE) | 35.3      | 37.4      | 36.9      |  |
| Households & Income | 1 Mile    | 3 Miles   | 5 Miles   |  |
| TOTAL HOUSEHOLDS    | 1,700     | 8,536     | 15,508    |  |
| # OF PERSONS PER HH | 2.9       | 2.8       | 2.8       |  |
| AVERAGE HH INCOME   | \$102,127 | \$117,292 | \$109,882 |  |
| AVERAGE HOUSE VALUE | \$200,628 | \$225,828 | \$213,197 |  |
| Race                | 1 Mile    | 3 Miles   | 5 Miles   |  |
| % WHITE             | 95.5%     | 91.6%     | 84.6%     |  |
| % BLACK             | 2.3%      | 2.5%      | 3.7%      |  |
| % ASIAN             | 1.9%      | 4.9%      | 9.4%      |  |
| % HAWAIIAN          | 0.0%      | 0.0%      | 0.0%      |  |
| % INDIAN            | 0.1%      | 0.2%      | 0.6%      |  |
| % OTHER             | 0.2%      | 0.8%      | 1.7%      |  |
| Ethnicity           | 1 Mile    | 3 Miles   | 5 Miles   |  |
| % HISPANIC          | 4.4%      | 4.4%      | 5.5%      |  |









